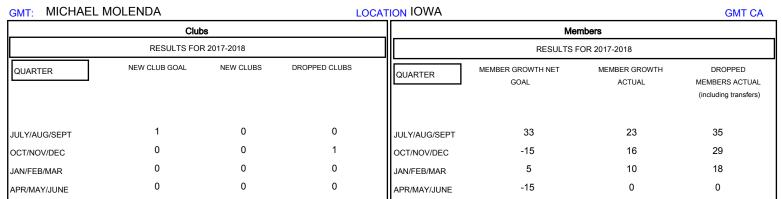
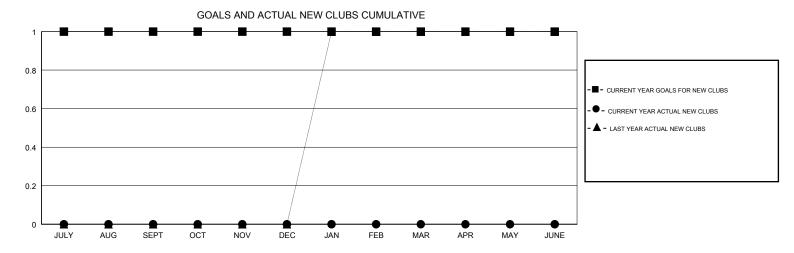


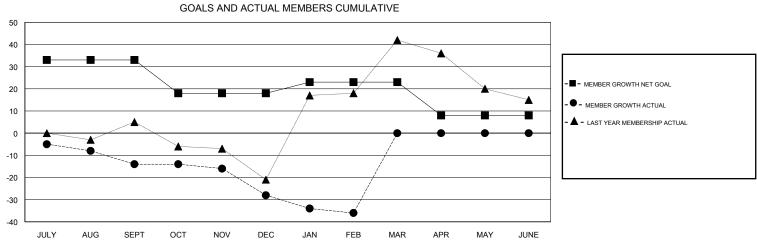
MONTHLY MEMBERSHIP PROGRESS REPORT

District 9 SE

Results as of: 02/28/2018







DROPPED CLUBS: 1 DROPPED MEMBERS		23 CLUBS OF 49 ADDED 1 OR MORE NEW MEMBERS	GENDER DISTRIBUTION MALE 804 (70.53%) FEMALE 336 (29.47%) Women Percentage Fiscal Year Goal: 29%	
DECEASED	12	CLICK HERE FOR CUMULATIVE MEMBERSHIP DATA	TOTAL FAMILY UNIT MEMBERS	233
CLUB CANCELLED	5			447
OTHER	65		FAMILY MEMBERS PAYING HALF DUES	117
TOTAL	82			